# Intellectual Property Rights Seizure Statistics Fiscal Year 2016

Disclaimer: The information contained in this report does not constitute the official trade statistics of the United States. The statistics, and the projections based upon those statistics, are not intended to be used for economic analysis, and are provided for the purpose of establishing U.S. Department of Homeland Security workload.



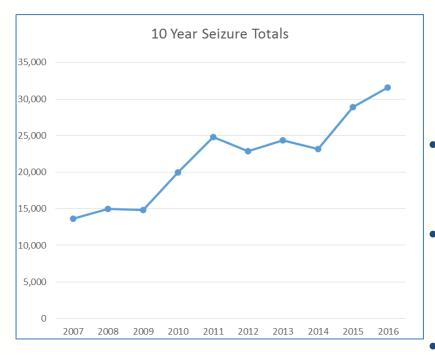
## **Executive Summary**

Products that infringe U.S. trademarks and copyrights or are subject to exclusion orders issued by the United States International Trade Commission threaten the health and safety of American consumers and pose risks to our national interests. U.S. Customs and Border Protection's (CBP) and U.S. Immigration and Customs Enforcement (ICE) - Homeland Security Investigations' (HSI) enforcement of intellectual property rights (IPR) mitigates the financial and welfare risks posed by imports of such illicit products.

In Fiscal Year (FY) 2016, the number of IPR seizures increased 9 percent to 31,560 from 28,865 in FY 2015. The total estimated manufacturer's suggested retail price (MSRP) of the seized goods, had they been genuine, increased to \$1,382,903,001 from \$1,352,495,341 in FY 2015.

In FY 2016, ICE-HSI arrested 451 individuals, obtained 304 indictments, and received 272 convictions related to intellectual property crimes.

Each year, more than 11 million maritime containers arrive at our seaports. At our land borders, another 10 million arrive by truck and 3 million arrive by rail. An additional quarter billion more cargo, postal, and express consignment packages arrive through air travel. The components within the Department of Homeland Security (DHS) remain vigilant in targeting shipments that could pose a risk to the American people.



- In partnership with the Express Association of America and its members, CBP continued the voluntary abandonment pilot program. This program—supported through a formal recommendation by the Commercial Customs Operational Advisory Committee (COAC), CBP's federal advisory committee—resulted in 3,763 voluntary abandonments of detained goods and over \$3 million in estimated interdiction cost savings to the government.
- In FY 2016, CBP completed 165 exclusion order enforcement actions (shipments seized and shipments excluded).
- CBP seized 70 shipments of circumvention devices for violations of the Digital Millennium Copyright Act (DMCA), a 13 percent increase from 62 such seizures in FY 2015.
- The combined total number of all IPR border enforcement actions in FY 2016 increased 11 percent over FY 2015.

- Components of CBP's Integrated Trade Targeting Network (ITTN) conducted 17 national level IPR-mitigating trade operations in FY 2016. These operations targeted high-risk shipments at seaports, airports, international mail facilities and express carrier hubs across the U.S., and resulted in nearly 3,000 tactical seizures with a MSRP valued at over \$99 million.
- Eleven of these operations were conducted by Mobile Intellectual Property Enforcement Teams (MIPET), groups of IPR experts deployed to assist enforcement operations. MIPET operations resulted in 2,680 seizures of IPR-infringing goods valued at over \$85 million MSRP and 181 abandonments. The number of MIPET operations conducted in FY 2016 was nearly three times as many conducted in FY 2015.
- CBP and the General Administration of China Customs (GACC) conducted a month-long joint operation in April 2016 that focused on automobile parts, ID tags and labels, consumer electronics, and certain pharmaceuticals. The joint operation resulted in over 1,400 seizures.
- The ICE-led National IPR Coordination Center, along with representatives from CBP, Hong Kong Customs and the Mexican Servicio de Administración Tributaria, conducted Operation Team Player prior to Super Bowl 50 to jointly address the illegal importation of counterfeit sports-related merchandise.
- CBP and HSI seized 386 shipments of semiconductor devices affixed with counterfeit trademarks in FY 2016. In total, 52 trademarks were counterfeited in these seizures.

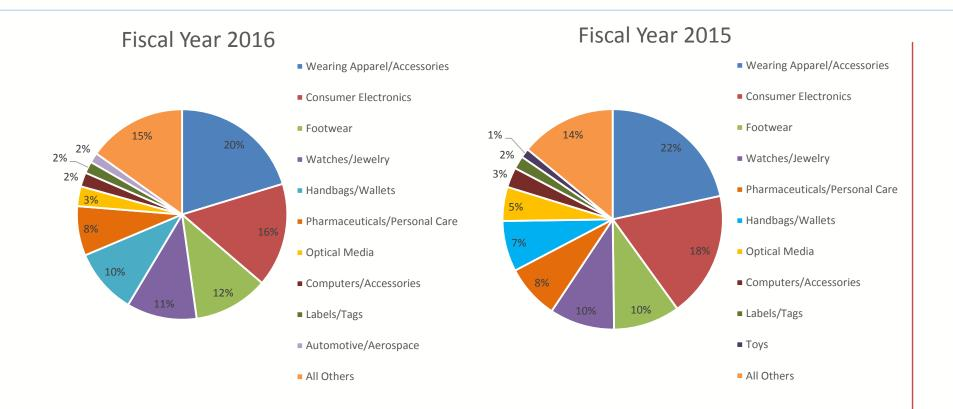
- CBP seized 42 shipments of unauthorized replica furniture determined to be counterfeit iconic mid-century modern design home and office furniture. These seizures, involving goods that would have had an estimated combined MSRP of \$4.2 million if genuine, stemmed from an e-allegation concerning persistent and widespread infringement. CBP's furniture enforcement efforts have helped to protect over 8,000 American jobs.
- There was a significant increase in the value of seized goods in the Transportation/Parts category in FY 2016 that, in part, can be attributed to 474 seizures of counterfeit hoverboards. The category makes up 4 percent of the total value of seized goods in FY 2016 compared to less than 1 percent in FY 2015. CBP seized 108,122 entire hoverboards and 32,624 trademark-infringing batteries that were removed from hoverboards in FY 2016. The seizures would have had an estimated combined MSRP of \$46.4 million if genuine.
- CBP established 10 Centers of Excellence and Expertise (Centers) to focus CBP's trade expertise on industry-specific issues through account-based processing on a national scale. The Centers, managed from strategic locations around the country, have national authority to make trade decisions at all ports of entry in an effort to meet the goals of strengthening America's economic competitiveness, enhancing industry knowledge and expertise, developing innovative trade processing procedure, applying strategic and impactful trade enforcement actions, and leveraging available trade intelligence. The Centers have been developing and executing enforcement operations to address areas of risk in the IPR Priority Trade Issue. These activities may be directed at a specific port of entry and expanded to all ports of entry as the risk is scoped out nationally.



- In February 2016, Congress enacted the *Trade Facilitation and Trade Enforcement Act* (TFTEA), which supports CBP's and ICE's efforts to ensure a fair and competitive trade environment. TFTEA has numerous provisions that specifically call for actions with regard to IPR enforcement and provide mechanisms to supplement IPR enforcement. These include mandates to enhance CBP's and ICE's collaboration with rights holders, interagency coordination through the IPR Center, and international partnerships to stop counterfeiting at the source.
- CBP concentrates its IPR border enforcement on federally registered trademarks and copyrights that have been "recorded" with CBP by their owners using the Intellectual Property Rights e-Recordation (IPRR) system, <a href="https://iprr.cbp.gov/">https://iprr.cbp.gov/</a>. CBP administers these "recordations" using a secure proprietary database that CBP can access to make IPR border enforcement determinations. Product ID manuals that are prepared by right holders are also linked to the database and used by CBP in making IPR border enforcement determinations.
- At the close of FY 2016, CBP enforced trademarks and copyrights pertaining to over 17,736 active recordations, including 2,235 new recordations or renewals of expiring recordations.
- CBP works closely with rights holders in making IPR enforcement determinations. A public database of both active and inactive recordations is available using a search engine called the Intellectual Property Rights Search (IPRS) at <a href="http://iprs.cbp.gov/index.asp">http://iprs.cbp.gov/index.asp</a>. Information on potential IPR infringements can be submitted to CBP using the e-Allegations Online Trade Violation Reporting System at <a href="https://eallegations.cbp.gov/Home/Index2">https://eallegations.cbp.gov/Home/Index2</a>.



### Number of Seizures



\*To streamline reporting, seizures involving multiple product categories are included in the "All Others" category. Prior to FY 2015, seizures involving more than one product category were included in more than one category.

**Total Number of Seizures: 31,560** 



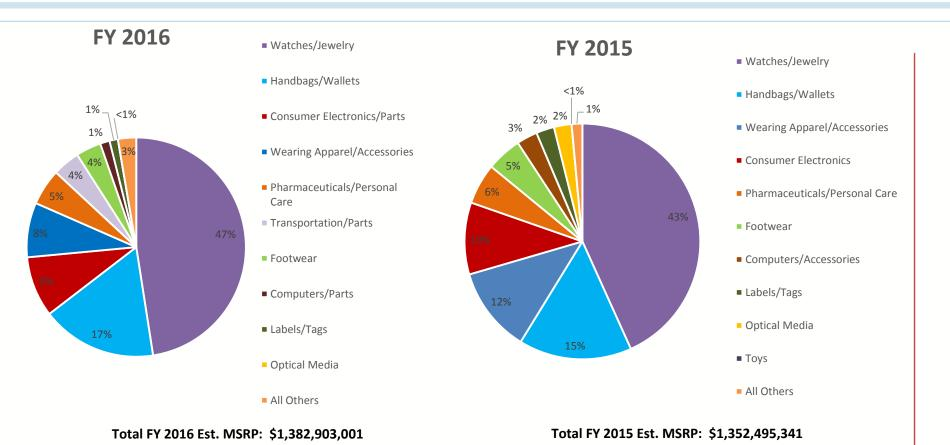
**Total Number of Seizures: 28,865** 

## Number of Seizures

FY 2016 Products	Number of Seizures	Percent of Total*	FY 2015 Products	Number of Seizures
earing Apparel/Accessories	6,406	20%	Wearing Apparel/Accessories	6,232
Consumer Electronics	5,043	16%	Consumer Electronics	5,326
ootwear	3,630	12%	Footwear	2,818
Vatches/Jewelry	3,407	11%	Watches/Jewelry	2,754
landbags/Wallets	3,184	10%	Pharmaceuticals/Personal Care	2,301
Pharmaceuticals/Personal Care	2,401	8%	Handbags/Wallets	2,149
optical Media	963	3%	Optical Media	1,442
Computers/Accessories	686	2%	Computers/Accessories	846
abels/Tags	572	2%	Labels/Tags	550
Automotive/Aerospace	486	2%	Toys	391
All Others	4,782	15%	All Others	4,056
Number of Seizures	31,560		Number of Seizures	28,865

<sup>\*</sup> To streamline reporting, seizures involving multiple product categories are included in the "All Others" category. Prior to FY 2015, seizures involving more than one product category were included in more than one category.

## Manufacturer's Suggested Retail Price

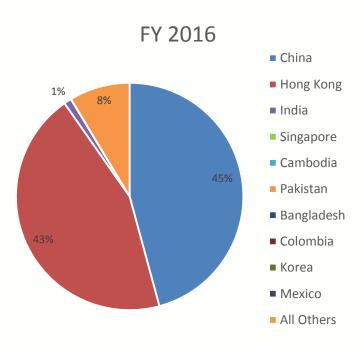


## Manufacturer's Suggested Retail Price

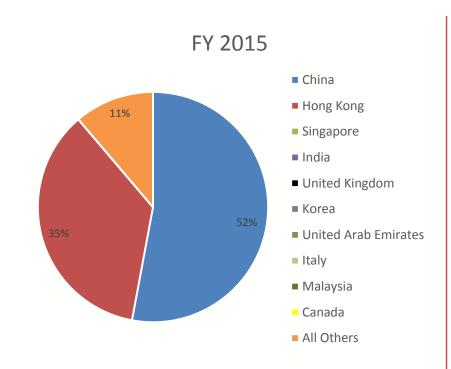
FY 2016 Products	MSRP	Percent of Total	FY 2015 Products		MSRP	Percent of Total
Watches/Jewelry	\$ 653,590,442	47%	Watches/Jewelry	\$	580,791,647	43%
Handbags/Wallets	\$ 234,078,645	17%	Handbags/Wallets	\$	208,378,624	15%
Consumer Electronics/Parts	\$ 122,892,442	9%	Wearing Apparel/Accessories	\$	157,196,110	12%
Wearing Apparel/Accessories	\$ 110,805,624	8%	Consumer Electronics	\$	132,478,776	10%
Pharmaceuticals/Personal Care	\$ 73,716,381	5%	Pharmaceuticals/Personal Care	\$	75,061,822	6%
Transportation/Parts	\$ 55,199,025	4%	Footwear	\$	64,967,315	5%
Footwear	\$ 51,231,396	4%	Computers/Accessories	\$	38,393,149	3%
Computers/Parts	\$ 19,319,416	1%	Labels/Tags	\$	33,335,825	2%
Labels/Tags	\$ 17,052,517	1%	Optical Media	\$	32,504,467	2%
Optical Media	\$ 8,165,968	<1%	Toys	\$	9,757,358	<1%
All Others	\$ 36,851,145	3%	All Others	\$	19,630,248	1%
				_		
Total FY 2016 MSRP	\$ 1,382,903,001		Total FY 2015 MSRP	\$	1,352,495,341	
Number of Seizures	31,560		Number of Seizures		28,865	



#### Source Economies by Manufacturer's Suggested Retail Price



Total FY 2016 Est. MSRP: \$1,382,903,001

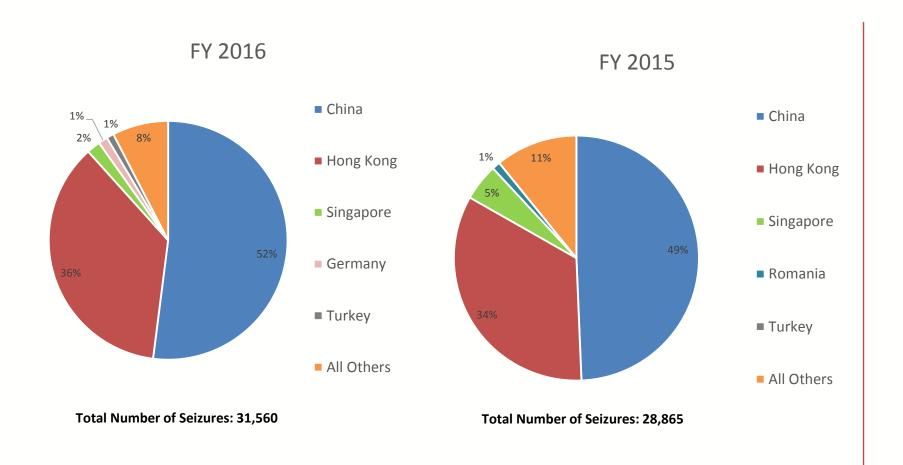


Total FY 2015 Est. MSRP: \$1,352,495,341

#### Source Economies by Manufacturer's Suggested Retail Price

MSRP	Percent of Total	FY 2015 Trading Partner		MSRP	Percent of Total
\$ 616,881,043	45%	China	\$	697,083,700	52%
\$ 599,785,306	43%	Hong Kong	\$	472,331,251	35%
\$ 14,668,153	1%	Singapore	\$	10,267,324	<1%
\$ 7,706,059	<1%	India	\$	6,409,028	<1%
\$ 7,014,825	<1%	United Kingdom	\$	4,358,128	<1%
\$ 4,776,159	<1%	Korea	\$	3,788,572	<1%
\$ 4,591,756	<1%	United Arab Emirates	\$	3,432,950	<1%
\$ 4,220,544	<1%	Italy	\$	2,849,267	<1%
\$ 3,585,190	<1%	Malaysia	\$	2,345,427	<1%
\$ 3,538,991	<1%	Canada	\$	1,973,812	<1%
\$ 116,134,976	8%	All Others	\$	147,655,882	11%
\$ 1,382,903,001 31,560		Total FY 2015 MSRP Number of Seizures	271	<i>28,865</i>	
\$ \$ \$ \$ \$ \$ \$	\$ 616,881,043 \$ 599,785,306 \$ 14,668,153 \$ 7,706,059 \$ 7,014,825 \$ 4,776,159 \$ 4,591,756 \$ 4,220,544 \$ 3,585,190 \$ 3,538,991 \$ 116,134,976 \$ 1,382,903,001	MSRP       of Total         \$ 616,881,043       45%         \$ 599,785,306       43%         \$ 14,668,153       1%         \$ 7,706,059       <1%	MSRP       of Total       Trading Partner         \$ 616,881,043       45%       China         \$ 599,785,306       43%       Hong Kong         \$ 14,668,153       1%       Singapore         \$ 7,706,059       <1%	MSRP         of Total         Trading Partner           \$ 616,881,043         45%         China         \$           \$ 599,785,306         43%         Hong Kong         \$           \$ 14,668,153         1%         Singapore         \$           \$ 7,706,059         <1%	MSRP         of Total         Trading Partner         MSRP           \$ 616,881,043         45%         China         \$ 697,083,700           \$ 599,785,306         43%         Hong Kong         \$ 472,331,251           \$ 14,668,153         1%         Singapore         \$ 10,267,324           \$ 7,706,059         <1%

# Seizures by Source Economy

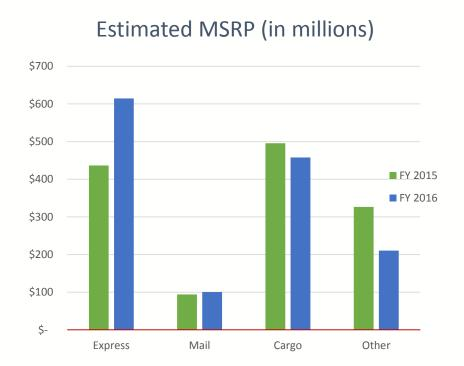


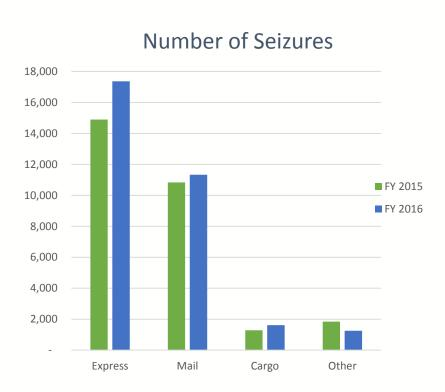
# Seizures by Source Economy

FY 2016	Number	Percent	FY 2015	Number	Percent
Trading Partner	of Seizures	of Total	Trading Partner	of Seizures	of Total
China	16,417	52%	China	14,164	49%
Hong Kong	11,462	36%	Hong Kong	9,724	34%
Singapore	583	2%	Singapore	1,395	5%
Germany	396	1%	Romania	310	1%
Turkey	309	1%	Turkey	160	<1%
All Others	2,393	8%	All Others	3,112	11%
Number of Seizures	31,560		Number of Seizures	28,865	



## **Modes of Transport**







<sup>\*</sup>Seizures included in the "Other" category involve exports, passenger baggage, or other enforcement actions.

## Modes of Transport

#### **Estimated Manufacturer's Suggested Retail Price (in Millions)**

Mode	F	Y 2015	FY 2015 Percent of Total	J	FY 2016	FY 2016 Percent Total	of	Difference	FY 2015 to FY 2016 Percentage Change
Express	\$	436.6	32%	\$	614.5	44%	\$	177.90	41%
Mail	\$	94.0	7%	\$	100.4	7%	\$	6.40	7%
Cargo	\$	495.6	37%	\$	457.7	33%	\$	(37.90)	-8%
Other	\$	326.3	24%	\$	210.3	15%	\$	(116.00)	-36%
Total	\$	1,352.5		\$	1,382.9		\$	30.40	2%

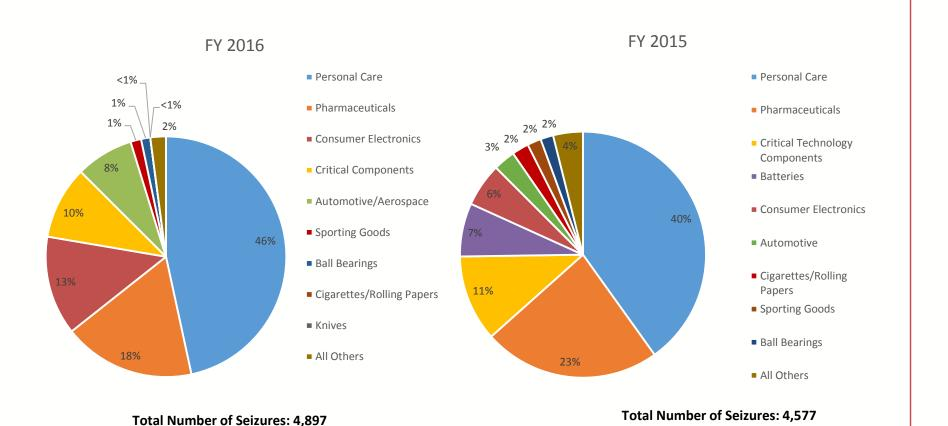
#### **Number of Seizures**

		FY 2015 Percent of	FY	2016 Percent of	i	FY 2015 to FY 2016 Percentage
Mode	FY 2015	Total	FY 2016	Total	Difference	Change
Express	14,897	52%	17,363	55%	2,466	17%
Mail	10,834	38%	11,326	36%	492	5%
Cargo	1,287	4%	1,621	5%	334	26%
Other	1,847	6%	1,250	4%	(597)	-32%
Total	28,865		31,560		2,695	9%

<sup>\*</sup>Seizures included in the "Other" category involve exports, passenger baggage, or other enforcement actions.



# Health, Safety, and Security



# Health, Safety, and Security

FY 2016	Number	Percent	FY 2015	Number	Percent
Health, Safety and Security	of Seizures	of Total*	Health, Safety and Security	of Seizures	of Total*
Personal Care	2,255	46%	Personal Care	1,836	40%
Pharmaceuticals	859	18%	Pharmaceuticals	1,066	23%
Consumer Electronics	645	13%	Critical Technology Components	520	11%
Critical Components	474	10%	Batteries	321	7%
Automotive/Aerospace	376	8%	Consumer Electronics	262	6%
Sporting Goods	69	1%	Automotive	132	3%
Ball Bearings	60	1%	Cigarettes/Rolling Papers	101	2%
Cigarettes/Rolling Papers	36	<1%	Sporting Goods	83	2%
Knives	22	<1%	Ball Bearings	77	2%
All Others	101	2%	All Others	179	4%
Number of Seizures	4,897		Number of Seizures	4,577	

<sup>\*</sup>For each product category, the total number of seizures involving the specified product(s) is reported, and includes seizures that involved multiple product categories.

Homeland

#### **Exclusion Orders**

- CBP enforces exclusion orders issued by the United States International Trade Commission (ITC).
- Most ITC exclusion orders are patent-based.
- The ITC issues both limited and general exclusion orders. Limited exclusion orders apply only to infringing articles of named respondents. General exclusion orders bar the entry of infringing articles by all.
- Exclusion orders prohibit the entry of all covered articles, even if they were not specifically accused and found to infringe by the ITC.
- Once excluded, subsequent importations of the same articles by the same importer are subject to seizure.

#### Fiscal Year 2015

Shipments	Shipments	Seizure Est.	Rulings	Advice to
Seized	Excluded	MSRP	Issued*	Ports
26	126	\$8,741,932	16	46

#### Fiscal Year 2016

Shipments	Shipments	Seizure Est.	Rulings	Advice to
Seized	Excluded	MSRP	Issued	Ports
52	113	\$3,254,654	19	54



<sup>\*</sup>The term "rulings" covers rulings and other interpretive decisions.

## IPR Points of Contact

<u>Contact the IPR Help Desk to Report Violations and Obtain Assistance</u> - CBP's IPR Help Desk is staffed Monday through Friday to answer questions on IPR enforcement. Contact the IPR Help Desk at **(562) 980-3119** ext. **252**, or via email at <u>iprhelpdesk@cbp.dhs.gov</u>.

<u>Consult a CBP IPR Attorney</u> - For those who have legal questions about CBP's IPR enforcement and would like to interface with a CBP IPR attorney, the IPR Branch is available to help. To request information on CBP's recordation program, please contact the IPR Branch at <u>iprrquestions@cbp.dhs.gov</u>. For general inquiries on IPR enforcement, please contact <u>hqiprbranch@cbp.dhs.gov</u>.

<u>Obtain Guidance on CBP IPR Policy and Programs</u> - The IPR Policy and Programs Division (IPR Division) coordinates with rights holders, members of the trade community, CBP staff, other Federal agencies, and foreign governments in developing and implementing the Agency's IPR strategy, policy and programs. To contact the IPR Division, email <u>iprpolicyprograms@cbp.dhs.gov</u>.

<u>e-Allegations</u> - If you are aware of or suspect a company or individual is committing IPR crime, please report the trade violation to CBP at <u>e-Allegations Online Trade Violation Reporting System</u>. Trade violations can also be reported by calling 1-800-BE-ALERT.

National Intellectual Property Rights Coordination Center - To report violations of intellectual property rights, including counterfeiting and piracy, contact the National IPR Coordination Center at <a href="https://www.iprcenter.gov/referral/">https://www.iprcenter.gov/referral/</a> or telephone 1-866-IPR-2060.

Homeland